

## **HT-210C** Crimping Tool

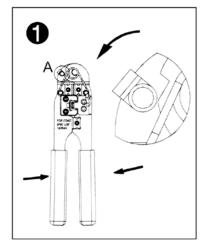
## **Modular Plug Crimps, Strips & Cuts Tool**

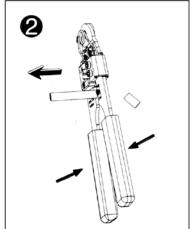
- \* 7.5"(190mm)
- \* Easy for crimping, stripping and cutting CAT5E cable

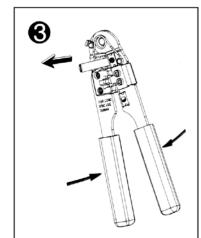


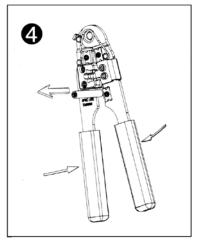
HT-	For crimping modular plug	Repl. Blade
210C	8P8C/RJ-45(Available for stripping UTP/STP	HT-RB08S
	round cable.)	

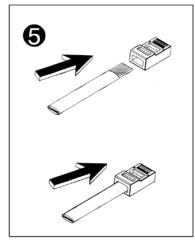


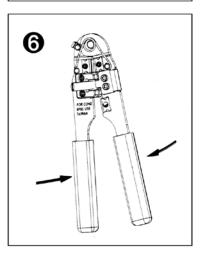












## **Instructions**

- 1. Squeeze handles and open the lock,
- 2. Cut the modular cable to the desired length. Make certain that the end are cut squarely, not diagonally.
- 3. Insert flat cable between slripper blades. Squeeze handles, cable must be keep perpendicular and then pull from the tool.
- 4. For stripping round cable, insert the cable into the stripping hole and then turn the cable.
- 5. Remove the outer jacket, insert the stripped cable into the plug, make sure the left wire at one end matches the right wire at the other end.
- 6. Place modular plug with cable into the tool's holder Make sure the stripped wire is between the tab and gold contacts. Squeeze handles cuntil it stops.